# Silhouette 150

- Stylish ultra low profile grille
- Downstream airflow guide vanes for improved pressure development
- Modern aesthetics
- Electric back draught shutters
- IPX4 rated
- Suitable for wall, ceiling and panel mounting
- Meets current Building Regulations Approved Document F



#### Slimline Kitchen Ventilation

The Vent-Axia Silhouette range is designed for modern living. With a profile of only 19mm on the kitchen models, Silhouette blends in with the wall surface to provide an unobtrusive installation.

Mounted in the centre of the fan, beneath the ultra slim profile grille, are the electronics, incorporating a humidistat for detecting a change in internal humidity or an overrun timer option that is adjustable between 5 and 30 minutes.

### Models

Slim profile only 19mm. FID performance of 241 m<sup>3</sup>/h, double insulated.

#### Silhouette 150X

Single speed 150mm kitchen fan with electric back draught shutter.

Model Stock Ref X 454059

#### Silhouette 150XT

Single speed 150mm kitchen fan with integral adjustable electronic overrun timer (5-30 minutes), indication light and electric back draught shutter.

 Model
 Stock Ref

 XT
 454060

#### Silhouette 150XH

Single speed 150mm with integral adjustable auto humidity sensor from 60-90% RH, indication light and electric back draught shutter. Switch live for override by remote switch/light switch.

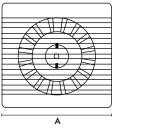
 Model
 Stock Ref

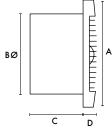
 XH
 454061

#### Accessories

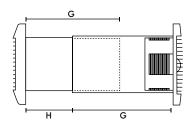
Model Stock Ref Wall Kit White 140902 Wall Kit Brown 140903

# Dimensions (mm) Panel





Wall



Fixing hole diameter 152mmø (when wall kit used)

| Α   | В   | С   | D  | G   | Н  |
|-----|-----|-----|----|-----|----|
| 223 | 147 | 111 | 19 | 220 | 37 |

Weight 1.75kg

## Performance

|                       | Extract Performance - FID |     |       | Sound dB(A) |  |
|-----------------------|---------------------------|-----|-------|-------------|--|
| Model                 | $m^3/h$                   | l/s | Watts | @ 3m        |  |
| Silhouette 150X/XT/XH | 241                       | 67  | 20    | 43          |  |