

Atlas Low/High Bay 150W 22500 lumens

EL150ALB





PRODUCT DATA

LUMENS (Im)	22500lm
WATTAGE (W)	150W
COLOUR TEMPERATURE (K)	5000K
WEIGHT (kg)	2.83kg
BEAM ANGLE	110°x120°
CRI	>80
REPLACEMENT FOR	>400W MH/SON
DIMENSIONS (mm)	309 x 453 x 67mm
PRODUCT TYPE	Low bays
EFFICIENCY (Im/w)	150lm/W
RATED LIFETIME (hrs)	35,000hrs
IP	54
IK	10
WORKING ENVIRONMENT	-20°C - 40°C
WARRANTY	3
L70 RATING (hrs)	>80000

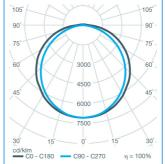
KEY FEATURES

Robust technology and incredible efficiency combine together in the Atlas Low/High Bay. Easy to install with a lightweight, low-profile, anti-glare design, the Atlas Low/High Bay is ideal for a wide range of industrial applications.

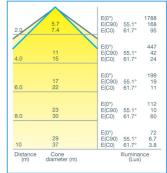
COMMERCIAL APPLICATIONS

Warehouses, factories, sports arenas, sports halls, retail outlets.

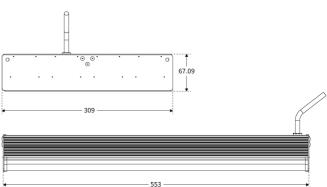
POLAR CURVE DIAGRAM



CONE DIAGRAM









+44 (0)1928 242 918 | sales@novah.co.uk | www.novah.co.uk